
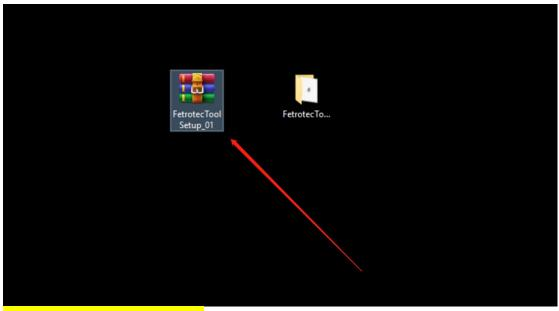


Fetrotech Installation Tutorial

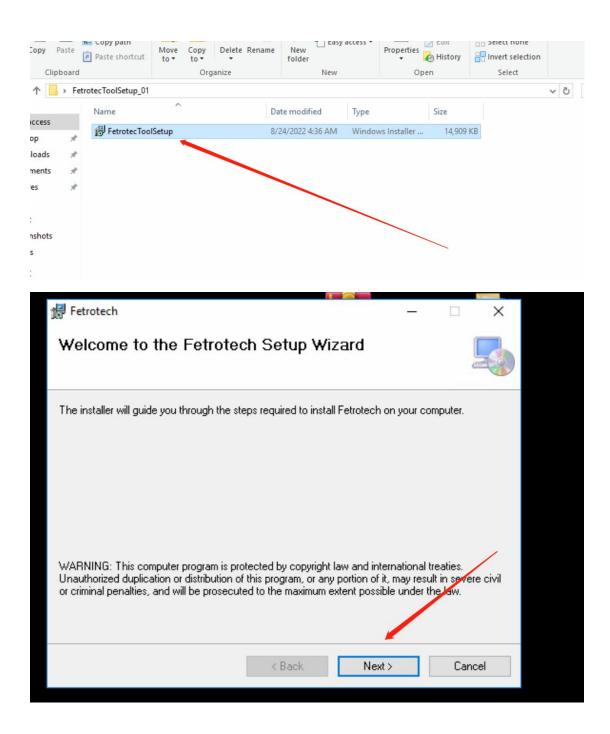
2、Then log on to the website www.tuner-box.com and click the download button to download the Fetrotech software

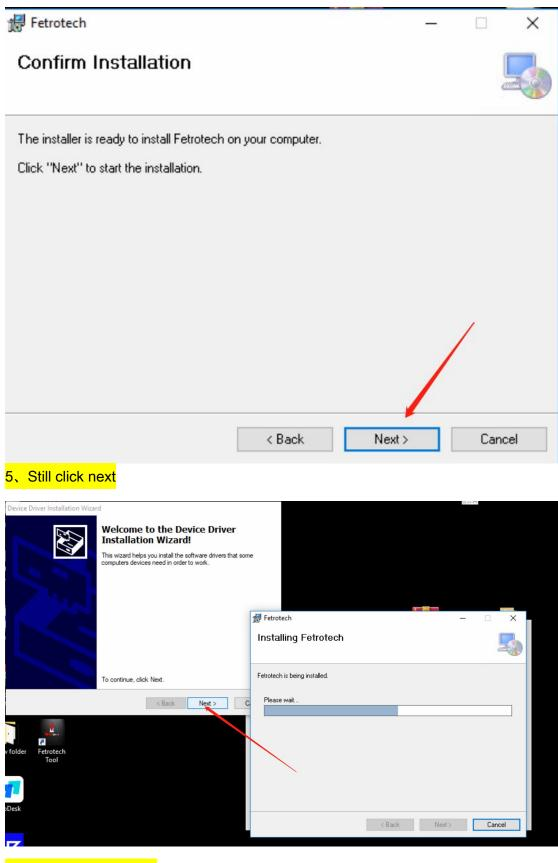


3、Download the software to your computer and unzip it



4、Open the software to install





6、until it is completed.

Device Driver Installation Wizard	
Completing the Device Driver Installation Wizard	
The device driver installation wizard did not update any of you software for your hardware devices because it was not better the software you currently have installed.	r than
	ech – – X –
Driver Name Status	g Fetrotech
Ready to use	
< Back Finish Cance	
Particular Contraction	
folder Fetrotech	
Tool	
Desk	

7、The following dialog box appears, please fill in your information as required to

<mark>activate your device</mark>


🕷 Fetrotech		
	Please Enter following Inforrmation	
· · · · · · · · · · · · · · · · · · ·		
Full Name :	[<u></u>
Email :		
Country :		\checkmark
Phone :		
	Submit	

8、After filling in, click Submit

🛃 Fetrotech			- 10 F	×
reiniech			_	
	Please Enter follow	ving Inforrmatio	on	
Full Name :	kit			
Email :	25460			
Country :	Congo (DRC)			~
Phone :	78544			
	Sub	rmit		

9、Finally click Close to complete the installation

🛃 Fetrotech			×
Installation Complete			-
Fetrotech has been successfully installed. Click "Close" to exit.			
Please use Windows Update to check for any critical upda	ates to the .NET Framewo	rk.	
< Back	Close	Car	icel



10、Return to the desktop and click the fetrotech icon to run the software

11、When the following interface appears, hold Ctrl+V to copy your machine code,


Copy the machine code on the back of your device as follows and send them to info@tuner-box.com. The subject of the email is "request my fetrotech active".

Machine code: machine sn in device back side :

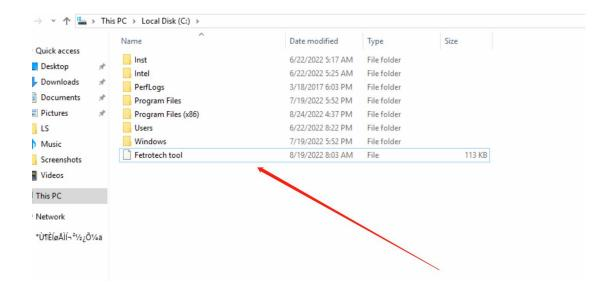
Machine sn :



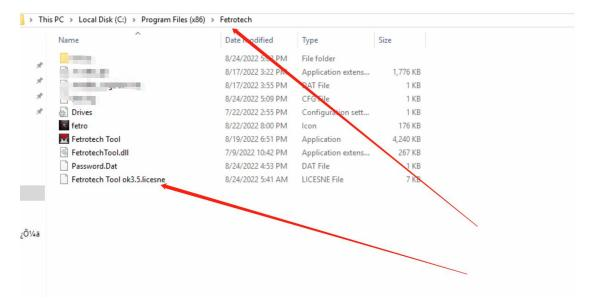
12、When you receive the mail you will get two files as shown in the image below



13、Please save your key file,put Fetrotech into C disk as shown below



14、 Please put Fetrotech tool ok 3.5 into the Fetrotech tool installation directory" C:\Program Files (x86)\Fetrotech" as shown below



15、Click Fetrotech tool ok 3.5 to set the open method to Fetrotech tool as shown below:


		-	
fetro	8/22/2022 8:00 PM	lcon	176 KB
Fetrotech Tool	8/19/2022 6:51 PM	Application	4,240 KB
FetrotechTool.dll	7/9/2022 10:42 PM	Application extens	267 KB
Password.Dat	8/24/2022 4:53 PM	DAT File	1 KB
Fetrotech Tool ok3.5.lice	9/24/2022 5:41 AM	LICESNE Eilo	7 KB
	Open with		
	Add to archive		
	Add to "Fetrotech Tool oksterar"		
	Compress and email		
	Compress to "Fetrotech Tool ok3.5.	rat" and email	
۹	上传到百度网盘		
	Restore previous versions		
	Send to		>
	Cut		
	Сору		
	Create shortcut		
	Delete		
	-		
	Rename		

How do you want to open this file?			
🛛 ڬ F	irefox		
e Ir	nternet Explorer		
A	lotepad		
<i>®</i>	laint		
D v	Vindows Media Player		
×	VordPad		
Look for	another app on this PC		
✔ Alwa	ays use this app to open .licesne files		
	ОК		

Open with	×
🗧 🔶 👻 🕇 📙 « Program Files (x86) 🤉 Fetrotech 🤉	✓ O Search Fetrotech 🔎
Organize 🔻 New folder	≣≕ ▾ 💷 📀
A Name	Date modified Type Size – 8/24/2022 5:03 PM File folder
Desktop	8/19/2022 6:51 PM Application 4
 Documents * Pictures * Fetrotech LS Screenshots Videos This PC 	
💣 Network 🗸 <	>
File name: Fetrotech Tool	✓ Programs ✓ Open Cancel

16、Then the setup is completed.

Return to the desktop and click Fetrotech tool to run the software

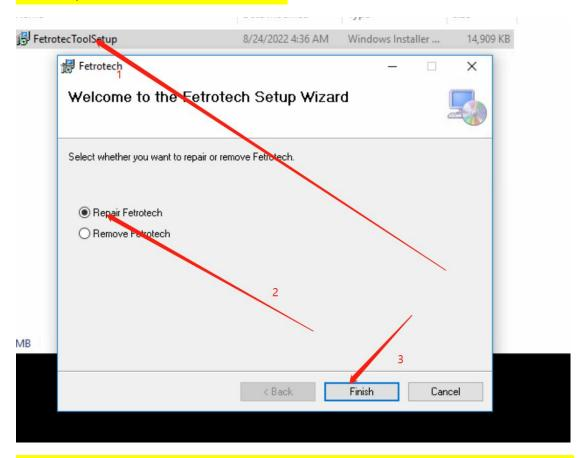




17、So that our software can be opened and waited to start.

If the software crashes after opening, please click the Fetrotech installation package again

Click "Repair Fetrotech", as shown below.



If you cannot activate your device by following the steps above, please uninstall the software.

Re-operate according to the instructions, please keep the key from info@tunerbox.com for your convenience on this computer.